

East Groningen

Regional introduction



A formal region.....?



• Formally labeled by the Dutch national as a 'population decline area' (5 municipals).



 Own marketing agency: www.oostgrunn.nl/en/home



Landscape Rural dull? GRONINGEN(RYSLÂN ESLAND) Rural idyll? DRENTHE

Settlements

Small villages

Per municipal: few of 2000 and majority 200-600 inhabitants.

3 regional centers

Veendam, Stadskanaal and Winschoten (18.000 inhabitants).

• City of Groningen is 30-45 minutes by car.

Topography - Municipal of Oldambt

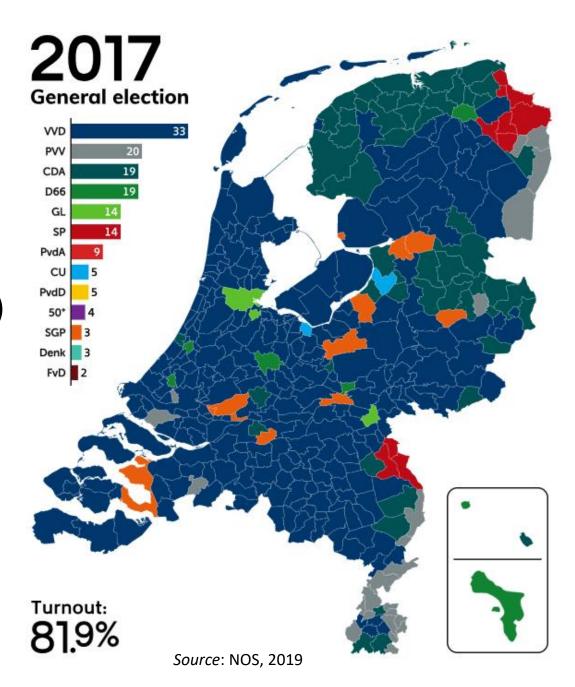


Public opinion

Support for anti-establishment

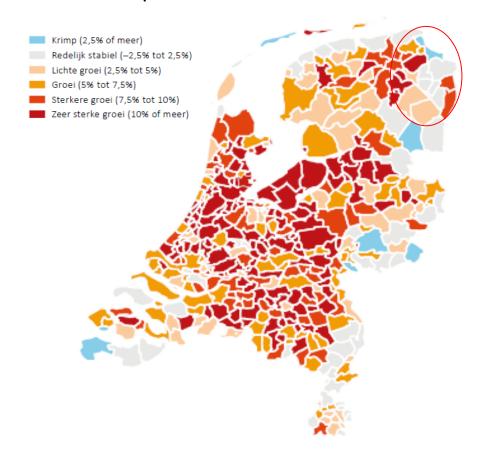
United communist party (12%, local elections)





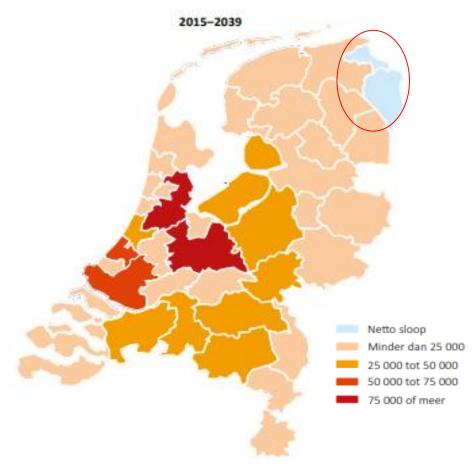
Demography

Development in households



Source: PBL, CBS 2016

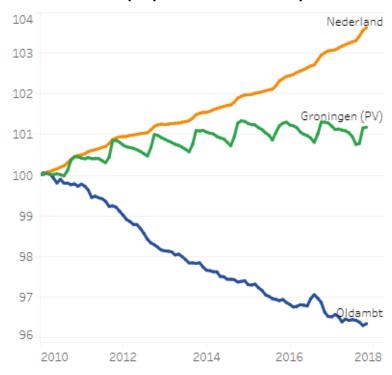
Expected *net* change in housing



Source: PBL, 2017

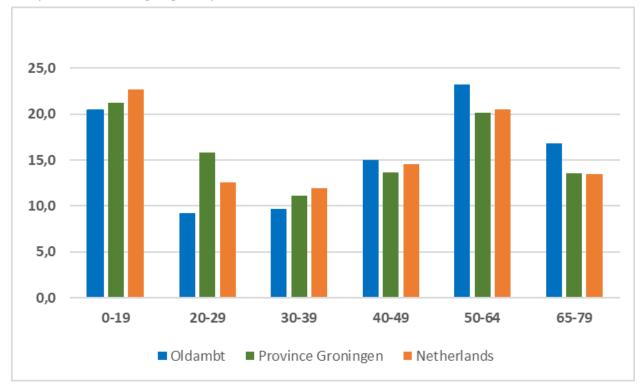
Demography

Relative population development



Source: CBS, 2018

Population – age groups (%), 2015



Source: CBS, 2015

Population development (%), 2011-2017

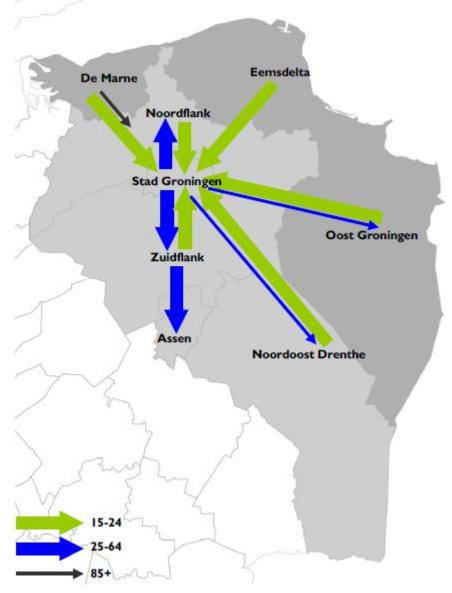
	Westerwolde		Oldambt
	Vlagtwedde	Bellingwedde	
Natural	-2,1	-4,0	-2,7
Migration	-0,9	-2,3	-0,6
Total population	-2,6	-6,2	-3,4

Source: CBS, 2019

Migration patterns

- Especially return migration of young adults is low.
- City of Groningen is a typical escalator region.

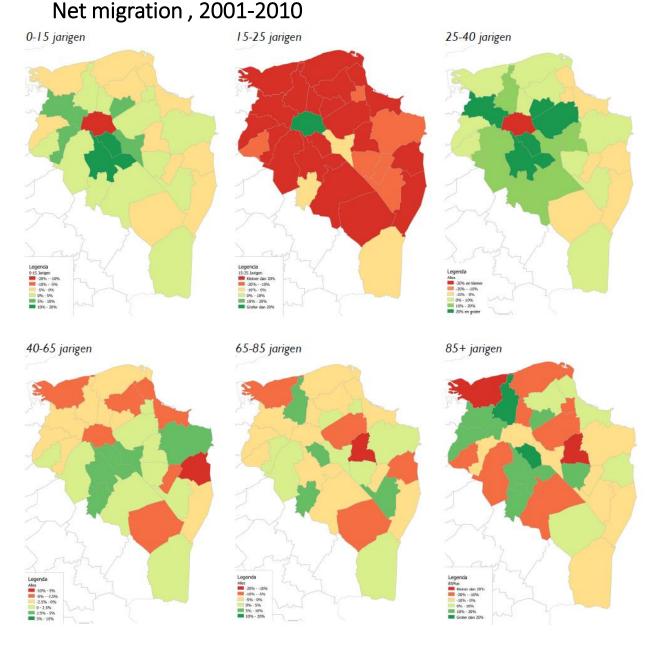
Most important patterns, 2001-2010



Source: KAW, 2012

Migration patterns

- Decline through migration and natural change.
- Rural-urban for employment and education.
- Rural-rural movements for education and care.
- Urban-rural movements for larger dwelling.



Source: KAW, 2012

Social-economic issues

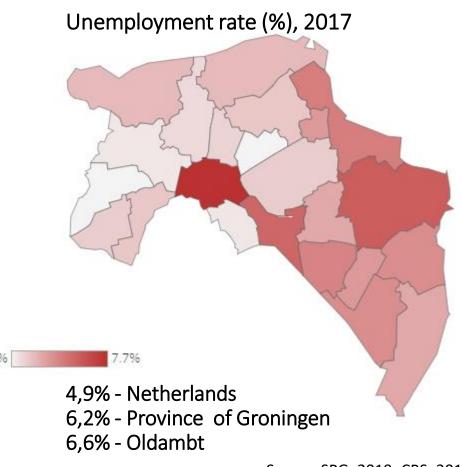
 Relative high share of unemployment and low income/low education.

Mismatch in employment opportunities.

• Employment opportunities in Germany have no impact on accessible employment opportunities.

Jobs created by government.





Source: SPG, 2019; CBS, 2018

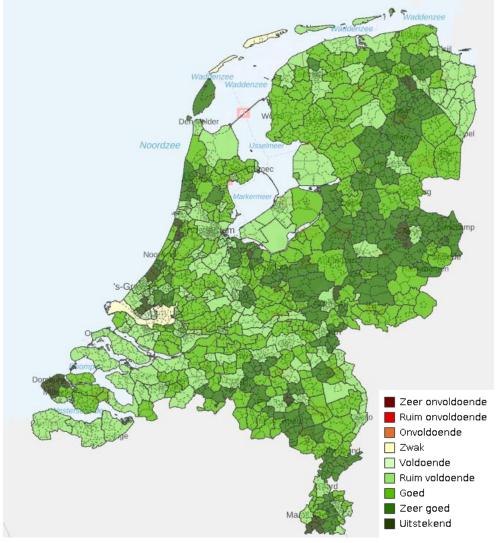
"Livability"

High scores on safety and dwelling.

• Media attention for lack of amenities and services - Accessibility is essential.

 Overall perception of livability is positive, however lower than average.

Livability index, 2016



Source: Leefbarometer, 2019

Challenges

- ✓ Population decline high outmigration of young population with low return migration (*Groningen escalator region*)
- √Aging heath care and accessibility of amenities/services
- ✓ Structural unemployment with high mismatch in market